

BRAHMANANDA SWAMY SIVAYOGI B.Ed TRAINING COLLEGE

Affiliated to Calicut University and Recognised by NCTE ALATHUR, (P.O.) PALAKKAD Dt. KERALA. PIN - 678 541. Phone: (Off) 04922 - 224415 (Adm: Off) 04922 - 222315

2018-2019

Documentary Evidence in 2018-2019



PRINCIPAL, 8, S. S. B. Ed. Training College. Alathur (PC), Palakkad-Dt: Esraia - 678 541,

B.S.S. B.Ed. TRAINING COLLEGE

ALATHUR, PALAKKAD-DT, KERALA



Name :	RENTU R
Reg. No. :.	BAARTEG.O.O.G
Optional Su	ıbject :ENGıLISH
	Certified that this is the bonafide record of
	RENIV R
	Reg. No.BAARTEGOOD, for the year 2017-2019

Lecturer in charge

Lecturer in English Batera C. Colling College Alathor P. (19 Pol. Land Dr Kerma (1984) Sherrous HEd. Press

#HIRCIPAL, 6.5 S. B.Ed, Training College, Aletter (*12), *alei,kad-Dt Kerala : 628.541

MICRO TEACHING RECORD

51-No	2009224	Date	I JACA
	70.		Page
	Mino - Teaching	Laute	15
2 7	Core Teaching Shills	Simb	2.0
3	Micro Teaching Cycle		2
4	Micro Lessons		3
5	Micro desson on the skill of Introducing a lesson Plan	6/10/2017	5
G	Micro lesson on the skill of Interoducing a lesson Replan	9/10/2017	9
٦	Micro lesson on the skill of Explaining a lesson Plan	9/10/2017	13
8	Meino lesson on the skill of Explaining a lesson Replan	11/10/2017	17
9	Micro lesson on the skill of Using Blackboard Plan	9/10/2017	21
10	Micro lesson on the skill of Using Blackboard Replan	11/10/2017	25
11	Micro lesson on the skill of Reinforcement Plan	12 10 2017	29

13	Mines besson on the skill of 12/10/201- Stimulus Variation Plan	37
14	Stimulus Variation Re-plan 13/10/2017	41
1 5	Link hessons	45
16	Crinh lesson 1 16/10/2017	47
19	Finh lesson 2 2 17/10/2017	52
2	Wirene Traching Cycle	
E	AVELLIO LOSSONS	1
2	Alucus Jessen en the shall of	
P	Musice lesson on the shilling it was in	10
13	Euplaining a lesson Plan	
11	Fredering a lesson Paper	
1:2	Micero Lesson on the stall of the Stall of Using Blackboard Plan	
25	Micero lesson on the shill of molerni Using Blackboard Replan	
2.9	Meuro lesson on the shill of 10 10 11	
33	Missio leason on the shiet Holseld	

MICRO LESSON ON THE SKILL DE

INTRODUCTION IN LESSON
Name of the teacher Craince: Benju B
Pelvol: B. S. Gwenhulam, Alathur Class: 1x
Subject: English - Date: 9/10/2017
Topic: The Race Duration: 5 minut
Pub- Topie: First Paragraph Strength: 10
Plan / Replan - Plan
OBJECTIVE: To practice the shill of introducine a
. where you is a minimum or fraction
SKILL: I shill of introducing a lesson.
COMPONENTS: Checking Descinous knowledge
Usine appenoperiate device learnine aids
Continuity on a sure and algori
Arousing Interest in wallshoot and
Relevence of leacher's statements on activities.
Teacher's actuaty Projet's activity Components.
Teacher enters obse class and students sheet the season of wards
As usual, you all look so


Pleasant today. I also Thank you. A Housing Inter feel so happy when I see your hippy faw. Teacher tells the importance of when me get good being happy and asks what food, money eti-all times me feel more happy and when over wishes fulfil. Exactly, what is the ambit To become doctors hon that you have in your encineers, Teachers yes, So all of us are different in our ambitions. Some have They listen. interest in medicine, enemeering, arts, sports. Some are excellent in non-academies also. We cannot vay that only people who are excellent in a Cademies only wing. Even Saulin Tendulkar and many People had creat sucus in their life even they are academically not so good. Okay, do one thing. I show you a Preture Tell me Checking prems who it is. knowledge

SEMESTER - 2

PEDAGOGIC PRACTICES IN ENGLISH

CONTENT ANALYSIS.

Submitted to Neema Ma'am Submitted by. Resign R



PRINCIPAL, 6. 5 5. B.Ed. Training College Alathur (PO), Palakkad-Di Keraia - 578 541

CONTENT ANALYSIS

Unit	Topic	Theme	Sub-theme	Learning outtomes	Pre- sequisite	skill	elements
Wings -And hether. Ls	A Ship Wateked Sailor	Travel	and insights on travelling * mental and spiritual aspects of travelling	be able to:	The learners may be + familian with experience g travelling + familian with adventure sea journey storics	Reading Writing Listening Speaking	+ possessive pronouns + Anthonyms using prefixe * Editing

Discourses	Lewning aids	Concept / Ideas	Expected products.
* Mind mapping * Filling -the Graphic stony * Narration	* model	"A Shipwrecked Sailor" is a story written by Gabriel Garcia Marquer. The story tells the Saga of a shipwrecked sailor who was washed overboard during a Storm the IBST all his friends in the Shipwreck clinging to a life. saft without food and water, he survived for ten days on the open sea:	The learner will be able to able to familiaire anthropms using prefixes familiaire with language elemen

B.S.S. B.Ed. TRAINING COLLEGE

ALATHUR, PALAKKAD-DT, KERALA



RECORD OF DISCUSSION, DEMONSTRATION, AND CRITICISM LESSON PLANS

Name:	NJU R
Reg. No. :B.A	ARTEGOOG
Optional Subject :	ENGLISH
0	ertified that this is the bonafide record of
101	RENJU-R

Reg. No. BAART Elnook for the year 20 - 20

Cecturer in charge T



PRINCIPAL

LSS: Tellege

INDEX DISCUSSION

SLNo	Date	Name of the Teacher	Topic	Stri	Page No	Intials
1	5/2/18	Renju Pz	Taj Mahal	Vitt	3	10
March 19	6/2/2018	Ronju R	The Light on the hills	VIII	11	助
	5/2/2018	Prenju B	Rosa Parks Sat still	VIII	20	16
	6/2/2018	Prenju R	Hoberty of Course	1x	29	PRO
	6/2/2018	Renga R	Politude	VIII	38	Up
75 10	5/2/2018	Renju R	The hast leafer	18	46	1D
8000	7 2 208	Renju R	O'chool for Cympathy	VIII	55	160
1000	6/2/2018	Reign R	Another Chance	VIII	64	杜单
		-				

DEMONSTRATION

SI.No	Date	Name of the Teacher	Topic	Std	Page No.	Intials
1	30 1 2018	P. Jayasheelan	The Golitary Reaper	VIII	75	الطوا
2	2/2/2018	Shriya Menon	Dobtude	VIII	78	NE
-	2/2/2018	/PS -	Climate change is not a hysteria itsefet	1X	80	煙
4	2/2/2018	A	The last leab	1x	82	TFB
5	2/2/2018	Sneha	Listen to the Mountain	1×	84	Okt
6		The second second				

Hame of the	teacher tra	ince: Prenju B	
Hame of the		: B. s. S. Gurukulam	clas: VIII
Dubject		: English	Duration 40 min
Unit	V 0	: I, Hues and Views	Strength: 40
Topic	10. 12.84	Tay Mahal	Date - 5/2/20
Bub Topic		: Thirst Islampa	
Theme Bub-Theme Learning Outcom	: Enlight ne: The J	nd hipe enment of the transvedente learner will be able to and comprehend a	al mālure of

* Hirture aestheticism.

* Understand to pick out the instances of Simble

* Understand to use words in the Gentence.

Poetic device: Mixing of Speech

Disconesses Achimbes: * To rivinte a note on Tay Mahal

* Group discussion of past emperience of a place

Value | Attitude: The learner will develop to

* Value and respect beauty

* Understand that cost is a manifestation of life

Feature of Tay Mahal and a video clip

* Charl on Gamilie

* Teacher's newsion

B.S.S. B.Ed. TRAINING COLLEGE

ALATHUR, PALAKKAD-DT, KERALA



Name: Anju lakshvoy A
Reg. No. BAARTEGOO3
Optional Subject : English
Certified that this is the honafide record of
Anju lakshnoy A Reg. No.BAARTEGOO3 for the year 20# 2019
Reg. No.Bilens, A. S. Francis, Jor the year 2017

at heavy he

Lecturer in charge

Date ... 2 Telefore of the Francisco Pelatetra e tracer

B S S 0.1 d. Traceron blefor to

Alathur (**O) Francisco 11

Kernia o 78841

PRINCIPAL, B. S. E. Ed. Training College. LAORKSHOP RECORD

INDEX

SINO	Topic	Pg.No
1	Introduction	3
2	Preparation of charts	5
3	Preparation of Models	17

Descriptive chart

Materials used : hong scale, small scale, pencil, Eraser, Marker pen, chart paper.

Preparation: As it was the first chart, I was more enthusiastic. I took a blue chart and given border to the chart with a red marker pen. Then I gave the heading "1010M" at the top of the chart intended to the middle. Then I wrote the definition of 1010M in this chart.

IDIOM: An idiom is a set of words whose meaning is different from the meaning of the words.

ANANAMAN S

Tabular Chart

Materials used : Long scale, perscil, exaser
Marker Pers, chare paper.

Preparation: My second chart was easy for me. I took an yellow that and drawn a border to it As I want to draw columns and rows I was more careful in this chart. Here I made the table of subject object and possessives. I conflicted it successfully in 1st attempt.

object	Possessives
m) E	mu , mine
his	him
her	ber-
	me his

B.S.S. B.Ed. TRAINING COLLEGE

ALATHUR, PALAKKAD-DT, KERALA



Name :	RENTU R
Reg. No. :	BAARTEGOOG
Optional S	Subject :ENGILISH
	Certified that this is the bonafide record of
	RENIV-R
	Reg. No.BAARTEG.006 for the year 2017 2019

Lecturer in charge

Hotele College College Alathur P.O. Polish and De Kerang (1984) Talantan Sin MAI

PRINCIPAL

Bally TrAL, 8, S. S. B. Ed., Training College, Alathur (TD), Slankad-Dt Kerala - 816 841.

MICRO TEACHING RECORD

MDEX

13

41

PA Structus Voseration To pla SI-No Page Dake 1 Miro - Teaching 15 Limb 2 Cone Teaching Skills Samo 2 3 Micro Teaching Cycle 2 4 Micro Lessons 3 Micro lesson on the skill of Introducing a lesson Plan 5 6/10/2017 5 6 Muro lesson on the skill of 9/10/2017 9 Interoducing at lesson Replus Micro lesson on the skill of 7 9/10/2017 13 Emplaining a less on Plan Micro lesson on the skill of 8 11/10/2017 17 Explaining a lesson Replan Micro lesson on the skill of 9 9/10/2017 21 Using Blackboard Plan Micro lesson on the skill of 10 11/10/2017 25 Using Blackboard Replan Mices lesson on the skill of 11 12/10/2017 29 Reinforcement Plan 12 Micero lesson on the skill 13/10/2017 33 of Remborcement Replan

13	Micero lesso	n on the skill of Variation Plan	12/10/2017	37
14	1	on on the skill of Variation Re-plan	13/10/2017	41
				45
15	Link &		16 10 2017	47
16	Link	less on 1	17/10/2017	52
19	Eink	lesson 2	mendy 8	3
2	N. Carlotte	Less pris		4
ε		in the Henry	Where less	5
2	russiala	the state of the s	Alcune lev	5
13	man min	to shall and the shall of	Emplanion	
17	trestativ	the state of the state of	ourself.	8
21	engolana.	son on the shill of actionand Plan	Alexand -les	le le
25	11077011	on on the shill of action		3
29	riac entr	on on the skill of		7
₹₹	risdadar	son pro the shill		5

MICRO LESSON C		
Name of the leacher Craince School: B.S.S. Grwinkulam,		lass: 1×
Subject: English	A WORLD STREET	de: 9/10/2017
Topic: The Race	Du	vation: 5 minutes
Pub Topie: First Paragra	aph St	neneth: 10
Plan / Replan - Plan	5	· +
SKILL: Skill of CompoNENTS: Checking Using app Continuity Anoising	interoducine a peremons kno periate denice Interest	lesson Jagger des
		Components
Teacher entery she class and establishes leappoint of neural, you all look so	students & neet	

Pleasant today. I also A Housing Intend feel so happy when I see Thank you. your hegypy faces. Teacher tells the importance of when me cet cool being happy and asks what food, money etcall times me feel more happy and when one wishes fulfil. Fixatly, what is the ambit-To become doctors, hon Ahad you have in your encinear, Teachers yes, So; all of us are different parent al in our ambitions. Some have They listen. interest in medicine, encineery, arts, sports. Some are excen to list llent in non-academics also. Juni Sant We cannot vay that only people who are excellent in (Acomplies academies only in. Even Sachin Tendulhar and many See Burk People had great sucus in S Meanagh their life even they are academically not so good. Okay, do one thing I show / Checking premis you a Picture. Tell me knowledge. who it is.

B.S.S. B.Ed. TRAINING COLLEGE ALATHUR, PALAKKAD-DT, KERALA



RECORD OF DISCUSSION, DEMONSTRATION, AND CRITICISM LESSON PLANS

Name: RESIDUR
Reg. No. : BAARTEGIOGE
Optional Subject : ENGILISH
Certified that this is the bonafide record of
RENJUR

Reg. No.BAARTEChook for the year 20 - 20

B Date 1 - 1 - 2018

INDEX CRITICISM

SI No	Date	Name of the Teacher	Topic	Report on	Std		
1	206 2018	Renju-B	The Little Round Red House	1	rovince V.	Page No.	Intials
,	20/6/2018	Renju B	The Village Blacksmith	Alna TN	VIII	89	NO
13.7	20 6 2018	Renju B	the Race	Augana K	VN	99	100
	20 6 2018	Renju B		Angulekshim	IX	109	Ma
	2016 2018	De in D	Taj Mahal	Asnuthy 5 K	VIII	119	Ma
00, 1		0	The Merchant of Venice	Parwena K	VIII	12.9	NG
	20/6/2018	Rengu R	Hobality of Service	Shaleera H	1x	139	Mo
100	20 6 2018	Renju R	Maruellous Travel	Shahama S	VIII	149	Nin
	2016 2018	Renju R	Sons of the Flower	Veneva Vincent	VIII	159	MED
9	206 2015	Renju R	Another Chance	Visco Cally Cally Cally	1×	169	No
_							50
_							
							Juni

Hame of the	TEACHER PLANNER - 1 beacher trainee Renja-R	Clausin
some of the	Ochool: B 5 5 Gwukulam	Class: VIII Drington: A
Subject Unit	English II, Wings and Wheels	Strength: 40 Duration: 40
Topic Sub-topic	The Sittle Round Pred House : Girst Abree paragraphs	Date 20/6/2019
Theme:	-branch Here ideas of travelling, knowledge of travelling, Adventure in branching.	md insight on
Learning Oulton	s: The Jeanner ruill be able to * Read and comprehend Phose	1

* Read aloud with peopler stress and interaction * Develop interest to employe new mould * Develop rowage and confidence to face critical Situations in life. Comept / Skill The learner mill denelop. interest to explore the new might Discourses / Activity: Write a branelogue about a place that you have visited recently. Learning Aids : Profile Charl, still model, Descriptine Chart, Activity cards Expected Outcomes: The learner will develop * Courage and confidence to face critical siduations in life . 90

Process	Assessment
Entry Activity	
Teacher enters the classroom and establishes a	
rapport Teacher asks whether they have heard	
about eviddles, and asks them to say some	
riddles they know. And after that, teacher	
fines the students some activity rards and	
asks them to fried out the answer in	
Euroup And teacher tells the connect answers	
Later .	
Minimum by the per who	

B.S.S. B.Ed. TRAINING COLLEGE

ALATHUR, PALAKKAD-DT, KERALA



Name: RENJU: R

Reg. No.: BAAR TEGLOOG

Optional Subject: ENGLLISH

Certified that this is the bonafide record of

RENJUR

Rex. NoBAARTIGOObjor the year 20 - 20

Lecturer in charge

Date on A Second 18

PRINCIPAL

INDEX

sl·No	Content	Page No:
1	Report on Social Climate and Learning facilities in the school	1
2	Observation Report of Semin Teachers	13
3	Teaching performance through Indrindual Efforts	25
4	Teaching performance through Shared effort	37
5	Report on Shared Practice	44
6	Diaries	45

HISTORY OF G.G. H.SS ALATHUR

Government Girls Higher Occordary School, Alathur was established in 1922, and it is managed by Department of Education, Government of Kerala. The ochool is a premise institution for Decondary and ligher Decondary education, Alathur Taluk. It is located in the heart of Alalliur town. The Achool consists of grades from 5 to 12. The welrood is meant for eirls only and it does not have an attached pre-primary section. The school has both English and tralayalam mechin oretions for all grades. The ochool implemented Continuous and Comprehensine Evaluation (CCE). The withool has a well egrupped computer lab and a smart class room. All the teachers are well qualified as they have graduate


B.S.S. B.Ed. TRAINING COLLEGE ALATHUR, PALAKKAD-DT, KERALA



RECORD OF DISCUSSION, DEMONSTRATION, AND CRITICISM LESSON PLANS

Name :	RENJU R
Reg. No. :	BAARTEGOOG
Optional Su	bject: ENGILISH
	Certified that this is the bonafide record of
	RENJU R

Reg. No. BAAR T Grown for the year 20 - 20





PRINCIPA

DEMONSTRATION

SI No	Date	Name of the Teacher	Торіс	Std	Page No.	Intials
		P. Jayasheelan	The Golitary Reaper	VIII	75	116
2	2/2/2018	Shriga Menon	Dolitude	VIII	78	0,000
-	2 2 2018	Buhail	Climate change is not a hysteria strafe	1X	80	NE
	2/2/2018	Ariswarya	The last leab	1X	82	1,104
100	2/2/2018	Sneha	Listen to the Mountain	1×	84	(1/4)
6						

DEMONSTRATION REPORT - 2

Hame of the beacher: Showya Henon Class: VIII

Klame of the Ochool: B.S.S Guenkulan Date: 2/2/2018

English Duealin 40mm

Topic

Topic

Politide Othersth: 40

PREPARATION

Teacher entered the classroom sulls a pleasant face and she created a rapport of established the comept of withoute with vone, who introduced the chapter solitude wither by Ella Wheeler Wilcox. It created a curiosity among the children to know more about the poem. The teacher survote the litle and manne of the poet on the blackboard.

PRESENTATION

Teacher recited the poem about in the class buth proper orbies, intonation and pronunciation. The emplained the meaning line by line the ratio emplained the meanings of the difficult words. After explainting each istanza, who asked some questions to which the level of their runderstanding. The most the help of audio-misual aids throughout her digital class CONCLUSION

The asked the students to wit in Enough and discuss the main ideas of the poem. She showed a pomer point sinage to focus the attention towards the main theme. The sersion ended mids the teacher Eniung a fellow up activity to the students to swinter about an emperience from life when they felt lonely. The class was interesting and on-track with the theme.

B.S.S. B.Ed. TRAINING COLLEGE ALATHUR, PALAKKAD-DT, KERALA



RECORD OF PRACTICE TEACHING LESSONS

Name: RENJUR	********************************
Reg No BAARTEGLOOG	***************************************
Optional Subject :E/MGn1.1.SH	***************************************
Certified that this is the bonafic	de record of
RENJUR	***************************************
Reg. No.BAAR.T.Elmooksfor the	year 2017- 2019
Lecturer in charge Lecturer in 1 1346h, Date 135 broad and De	PRINCIPAL PRINCIPAL PRINCIPAL Alabara College Alabara College Kanale - 676 541

SENo	Topic INDEX OF	LESS	SNC			
1	19	Std	Date	Page No.	Initial of Senior Teacher	Lecturer in Charg
2	Hollity of Bennice	1×	5/7/2018	1)	-Min
3	A Shipwheiked Sailor	VIII	5/7/2018	8	Throa	
4	Hobility of Gerine	1×	6/7/2018	15	1-0-1-	N/E
5	A chipmrecked Garlon	VIII	9/1/2018	22	Buca	庫
6	Nobility of Gennie	١x	13/1/2018	29	James .	- Me
7	CALLO CANTON	VIII	13/7/2018	36	Throne	7/00
8	Georg ob a dream	ı×	17/7/2018	43	James .	- Mae
9	From a Railway Cauriage	VIII	18/7/2018	50	Storie	Não
10	Geng of a dream	1×	26/7/2018	57	James	- Mo
ii	Malernity	1×	30/7/2018	63	James	Light.
12	Marnellous Toranel	VIII	1/8/2018	70	Frie	Na
13	Haternity Barry 100 Harrow	AX	3 8 2018	77	tom	Al@
14	The Little Round Red House	VIII	3/8/2018	84	Floring	SIE
15	Irlaneanuty	1x	6 8 2018	91	James	NOD -
	The Little Round Red House	VIII	8 8 2018	98	of Prince	THE THE

SI.No	Topic Topic	Std.	Date	Page No.	Initial of Senior Teacher	Lecturer in Charge
16	Gong of the Rainy yours	AX	13/8/2018	105	1200	NO
18	The Little Round Red House	VIII	13/8/2018	112	- Him	人面
19	Song of the Rain	AX	29/8/2018	119	James -	Ne
0.157	The mysterious Picture	V11.1	29/8/2018	126	Thin	No
20	A Letter from an Unde	1x	22 8 2018	133	J	1/0
21	The Mysterions Prictime	VIII	24/8/2018	140	- Fhip	Va
22	A Letter from an Uncle	tx	25 8 2618	147	Jones	Não
23	The Mysterious Prictive	VIII	5/9/2018	154	= Jhim	Wa
4	The Light on the Hills	VIII	6/9/2018	161	of Proise	No
25	The Light on the Halls	VIII	13/9/2018	168	Almo.	Ne
6	We're the World	VIII	13/9/2018	175	- Thin	A DO
1	The Rast Real	1×	15/9/2018	182	James	
	Rosa Parks sat still	VIII	15/9/2018	190	Ethania-	Ma
	The Last Leaf	1X	24/9/2018	196	The	N/D
0	Rosa Parks Sat Still	VIII	25 9 2018	204	Elivis /	Ma

TEACHER PLANNER - 1	
Name of the teacher trainee Renju R Name of the Orchool G. G. H S S Alathur Orbject English Topic Wobility of Germice Sub-topic Airst three paragraphs	Class: 1x Drission: B Strungth: 40 Duration: 40mm Date: 5/1/2018
Theme: Human values Sub-themes: Attitude, peace, wacrifice, welfless is Searning Outcomp: The learners mill be able to * Know the impositance of value Service, lionesty in life etc. * Know the real welfless wering	e, unity, love,

I lack individual in society * Able to develop reading, listening, comprehend literary forms like biography, autobiography the Comept | okall The learners will develop lone, service, values, minty de-Note on Mahatma Gandin Discourses Activity: : The learners will develop the quality of Value / Attitude being kind and helpful to the Govery Learning Aids Profile Chart, Activity cards, Descriptive chart The learners will be able to Expected Outcomes * Read and comprehend tend Understand the value of humanity

Perouss	A ssessment
Entery Activity Teacher enters the classroom and established a support Teacher Eines the students, the shuffled picture of Mahatman Gandhi and asks them to arrange in convect order And then they come up with the picture of Gandhi Teacher tells the importance of Gandhi in Indian history. Harration by the teacher	They came up mith the correct preture
Hobility of Dennice muitten by Mahatma Gandhi Teacher Bhows the Profile Chart,	200

B.S.S. B.Ed. TRAINING COLLEGE ALATHUR, PALAKKAD-DT, KERALA



Name: SHAFEERB.H	
Reg. No. : BAARTEGOOF	
Optional Subject : SIGLISH -	

Certified that this is the bonafide record of

SHAFEERN'H

Reg. No. BARTE GOOD for the year 20172019

Lecturer in charge

BS&eB.2d. Incomp. College Alathor(P.O) Palakkad IV — Kerala 678541



PRINCIPAL

PRINCIPAL, B. S. S. B. Ed. Training College Alathur (10), Alathad De

DIAGNOSTIC TEST

Index

ארוכ	CONTENT	PAGENO
1.	Introduction	1-3
2	Construction of a Dragnostra test	3-1
3	Dragnostic chart	5-6
4	Analysis of the result of the	7
5	Remedial teaching and steps	9-13
6	Interpretation of the diagnostic test	17
7	Conduston.	14

DIAGNOSTIC TEST

Diagnostic test is a test designed to determine the nature of difficulties and deficiencies of learner in specific areas of study. It proposes the adequecies. It provides information on the causes of difficulty Diagnostic test is an integral part of Sound intruction. A diagnostic test measures how much a learner has not able to achieve. A diagnostic test focuses on a minute area but considers it deeply.

Construction of a Dragnostic test

Construction of a dragnostic test are the following

1 planning

It includes the identification of the aveas the students consider difficult

2. Analysis of the content area

The Content area is analysed through and identifies the main teaching

Points. The teaching points are amanged properly. Each teaching point is bocused while constructing test items

3. prepare of test items

The required number of test items

The required number of test items is prepared from each relevant point several items will be constructed from each teaching point.

4. Sequential ordering

The fest items are arranged based of their sequential stage and difficulty level.

5. Dividing in to sections

If the number of the test items is too large, they may be divided in to relevant sections.

G. Instruction
Clear cut instructions Should be given to the Students as what they are expected to do.

B.S.S. B.Ed. TRAINING COLLEGE ALATHUR, PALAKKAD-DT, KERALA



A	•
lakehmy A	ۍ : د
Anju la	ם כ
Name :	
~	

Reg. No. BAAKTE U1 003

Optional Subject 6:29 Ish

Certified that this is the bonafide record of Anju lakshmy A Reg. No.BAARTEU 003. for the year 2017- 2019

Lecturer in charge athur(P.O) Palakkad Dr Lumbecturer in English

PRINCIPAL

ACHIEVEMENT TEST

INDEX

\$1.No	content	Page No
1	Introduction	1
2	Achievement test 1	3 - 23
3	Achievement test 2	25 - 47

Introduction

Any test designed to assess the achievement of students in any subject with regards to a set of predetermined objectives is called an achievement test.

It is the responsibility of a teacher to find out the progress made by his/her pupil in the subject helshe teaches. Achievement in the subject indicates the extent to which the learner has internalised the related learning material.

training Programme I conducted achievement test for IX.D and VII C respectively.

Steps involved in the construction

- 1. Planning of the test
- 2. preparation for a design for the test.
- 3. Preparation of blue print
- 1 writing of items.
- 5 Preparation of scoring key and marking scheme.
- 6. Preparation of question wise analysis.

ACHIEVEMENT TESTI

PRELIMINARY DETAILS

Name of teacher trainee : Amju lakshmy. A

Name of school : GGHSS Alathur

Subject : English

class : 1x

Duration : I hour

Strength : 40

Score : 25

Date : 17/9/18

hearning outcomes :-

It enables to :-

- 1) uphold the importance of values like Service love, truth, unity etc in life.
- 2) respond Promptly at a time of disaster.

3) Prepare postor

4) use of Phrasal Vests in appropriate contexts.

5) Develop an emphathetic attitude

6) Read, comprehend and analyze the reading material.

7) Prepare notes of appreciation.

8) understand the importance of value and sacrifice.

B.S.S. B.Ed. TRAINING COLLEGE

ALATHUR, PALAKKAD-DT, KERALA



Name: Aroju lakshony A	
Reg. No. BAARTEGIOO3	
Optional Subject : English	
Certified that this is the bonafide record of	
Anju larshmy A	
Reg. No.BAAR.TEG100.3 for the year 2014-20	019 Dec

Lecturer in charge

Date Decturer In Unglish BSS Berning Colleg Alabhar Proj Palakker P Keraja 678541 PRINCIPAL

CAMP RECORD

INDEX

31.No	content	Page no
1	Introduction	1
2	Need and significance	3
3	Theme	<i>3</i>
2 3 4 5	objectives	7
5	session wise details	
	Day 1	9
	Day 1 Day 2	13
	Day 3	17
	Day 4	21
6	conclusion.	25

Introduction

community living camp. It was just a join camp of Student teachers and teacher educators. This camp focus to make us learn to live togather with co-operation. It was a four day camp from 14th february 2018 to 17th february 2018.

The camp was named "Anandam Roll". Anandam as the name indicates, it is bliss that is barvested from living and sharing on the behalf of our camp, the whole class was divided into certain groups and committees for the smooth going of the camp. The various committees were registration committee, Discipline committee and time keeping committee, Recreation committee and Reception committee.

Need and Significance

The camp focused on to promote Social accomodation and broad mental abilities of the Student teachers. And also to develop an interest to turn the body and mind for the Well balanced Possmality camp bad Provided the Students with a community of casing and with who nature experimental education that result in Self respect and appreciation in human values. The outtome brings in Self work, leadership, compassion, contribution, committment and character development. The camp helped to Geate awaseness of new family. The camp activities Provides scope for developing both social and communication skills.





BRAHMANANDA SWAMY SIVAYOGI B.Ed TRAINING COLLEGE

Affiliated to Calicut University and Recognised by NCTE
ALATHUR, (P.O.) PALAKKAD Dt. KERALA. PIN - 678 541.
Phone: (Off) 04922 - 224415 (Adm: Off) 04922 - 222315

2018-2019

Tree plantation

To raise the awareness of deforestation and to promote the continuous planting of trees for tackling the adverse effect of climate change the students teachers of the institution organised an tree planting program in Alathur on 05/6/2018 .This Green Alathur program interceded to create and balanced eco system in Alathur coupled with the intention of creating social awareness of the environment protection.

Objectives

- To create awareness on environment protection
- To preserve and monitor environment

Event Outcome

The students' teachers planted saplings in the both sides of the road also offered tree saplings to the public through this program. The team effort and urge for maintaining balanced environment through plantation made this event more productive.

Tree plantation





Drug Abuse Awareness Rally

A rally has been organised by the institution on 3-10-2018 to create awareness and sensitize public about the dangers of drug abuse. The rally started from the college campus and passed through Alathur town. All the students and teachers actively participated by raising slogans and carrying placards.

Objectives of the Program

- To spread awareness among the common people about the harmful effects of drugs
- To mobilise support and strengthen societies action against drug abuse

Event Outcome

The program strengthened co-operation among the student teachers in taking appropriate action and designing practical solutions to the current drug problem to attain physical wellbeing.





Drug Abuse Awareness Rally

Visit to Anganwadi

An anganwadi visit was organised as part of outreach activities by the institution on 11/02/2019. The primary purpose of the visit to track the nature of functioning of anganwadi and offer an informal contribution for the welfare and development of nearby anganwadi.

Objectives of the program

- To know about the services offered in anganwadis
- To promote social engagements of student teachers

Event Outcome

The visit provided positiveeducational exposure in the real sense and it directed students' teachers to share and acquire ideas on ensuring a natural, joyful and stimulating environment of learning. The visit also helped the student to develop a strong social presence and support for mobilizing resources for enhancing capability of anganwadi workers.



Visit to Anganwadi

Ahimsayathra

The rally was conducted against violence on 15-02-2019 as tribute to Pulwama Martyrs. The major purpose of the rally was to spread the message of harmony, morality and fraternity. All the teachers and students were participated in the rally by raising slogans of peace.

Objectives of the program

- To propagate the principle of non-violence
- To promote harmony, peace and fraternity in the society

Event Outcome

The rally helped to create awareness to the public about the dark side of the war and human attacks and it informally communicated about the responsiveness of the public in bringing change in the society.



Ahimsayathra

EDU.401 COURSE ON EPC 3: CRITICAL UNDERSTANDING OF ICT

TASKS: Conduct three workshops

- 1.Digital text book/ e-recourses
- 2.ICT integration with pedagogy
- 3.E-content development

Mama



PRINCIPAL,

8. S. B. Ed, Training College.

Alathur (PO), Palakkad-Di:

Kerala - 678 541.

Prepared by, Shafeera H English Semester 4

Preparing teachers to use technology in a classroom is an important step for ICT enabled education in the country. This course will focus on moving beyond computer literacy and ICT-aided learning, to help student-teachers interpret and adapt ICTs in line with educational aims and principles. It will explore ICTs along three broad strands; teaching - learning, administrative and academic support systems, and broader implications for society. ICTs have often been seen as a stand-alone subject, consisting of a finite set of proprietary applications, taught to children directly by technology experts, bypassing teachers, which has diluted possibilities of teacher's ownership, enhancement of expertise and engagement. Seeing ICTs as an important curricular resource and an integral part of education, according primacy to the role of the teacher, ensuring public ownership of digital resources created and used in education, taking a critical perspective on ICTs as well as promoting constructivist approaches that privilege participation and co-creation over mere access, are principles that the course will help teachers explore. Applying these principles can support Teacher Professional Development models that are self-directed, need-based, decentralized, and collaborative and peer-learning based, and continuous, in line with the NCFTE, 2009 vision for teacher education

Since ICTs are technologies, along with developing such understanding, the course will also help student-teachers to learn integrating technology tools for teaching learning, material development, developing collaborative networks for sharing and learning. This learning can help integrate pre-service and in-service teacher education, address traditional challenges of teacher isolation and need for adequate and appropriate learning resource materials. The course will explore use of ICTs to simplify record keeping, information management in education administration. Communication and information sharing/ storing are basic social processes; new digital Information and Communication Technologies (ICTs), by making these easier and cheaper, have significantly impacted and are impacting our socio-cultural, political and economic spheres. The course will help student-teachers to develop an understanding of the shift from an 'industrial society' to a 'postindustrial information society', where the production and consumption of information is easier/ simpler as well as important. This change has positive and negative implications and possibilities for democracy, equity and social justice, all core components of our educational aims.

The course will help student-teachers reflect critically and act responsibly to prevent how ICTs are used to support centralization and proprietisation of larger knowledge structures; it will show student-teachers how ICTs can be adapted to support decentralized structures and processes, as well as build the 'digital public' to make education a participatory and emancipatory process

WORKSHOP 1 - Digital Text book / e -

resources

DAY 1

Phase I – Spread sheets as Tool for Teaching – Learning, Administrative and Academic Support Systems.

Product Needed

- Enter mark list of Achievement test into a Spread sheet.
- Calculate Mean, Median and Mode by using software tools.
- Calculate grades of children by using software tools.

Software Used

libreOffice Calc is the Spread sheet component of the LibreOffice software package. Calc is also capable of saving spread sheets as PDF files.

Step 1

Open LibreOffice Calc

Applications → Office → LibreOffice Calc

Step 2

Enter mark list of Achievement Test in with headings on each cell namely Sl. No., Name of the Student, Marks Scored.

Step 3

Choose Data → Data Form → Type the Details → Click New to Save the record.

Step 4

Calculate Mean using

=AVERAGE() → Select the entire data on the column Marks scored → Press Enter.

Step 5

Calculate Median using

=MEDIAN() → Select the entire data on the column Marks scored

Press Enter.

Step 6

Calculate Mode using


=MODE() → Select the entire data on the column Marks scored → Press

Enter.

Step 7

Calculate Grades using LOOKUP Function.

- 1. Create a LOOKUP chart with marks and the corresponding grade.
- 2. Save the LOOKUP charts as Data → Define Range → Give a Name
- → Save.
- 3. Choose the first cell of Grade column
- 4. Insert → Function → LOOKUP → Next.
- 5. In the Search Criterian, Select the Marks scored in the corresponding column.
- In the Search Vector, type the name of the LOOKUP chart given in the Define Range.
- 7. Click OK.



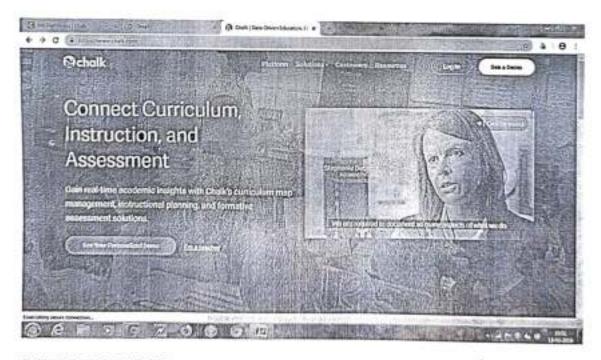
WORKSHOP 2 ICT INTEGRATION WITH PEDAGOGY

ICT INTEGRATION WITH PEDAGOGY

Task-Preparation of a lesson plan using chalk.com

Chalk.com Education Inc.

Chalk.com Education Inc., doing business as Chalk. Com, provides online lesson planning, marking and assessment, and collaboration tools for teachers. It offers planboard that helps teachers to plan classes, track standards, and collaborate with teachers worldwide; and Markboard, a marking and assessment solution that enables teachers to track their students progress. The company also offers Campus, a sharing and collaboration tool that provides a social space for school staff to share their knowledge. Chalk.com Education Inc. Was formerly known as Vetica Interactive Inc. and changed its name to Chalk.com Education Inc. in March 2014. The company was founded in 2010 and is based in Kitchener, Canada.



GETTING STARTED

To get started with Chalk.com, we have to first setup our planboard online lesson planner. Planboard is the flagsjip product of Chalk.com Education Inc. and will introduce us to the Chalk.com suite of productivity apps.

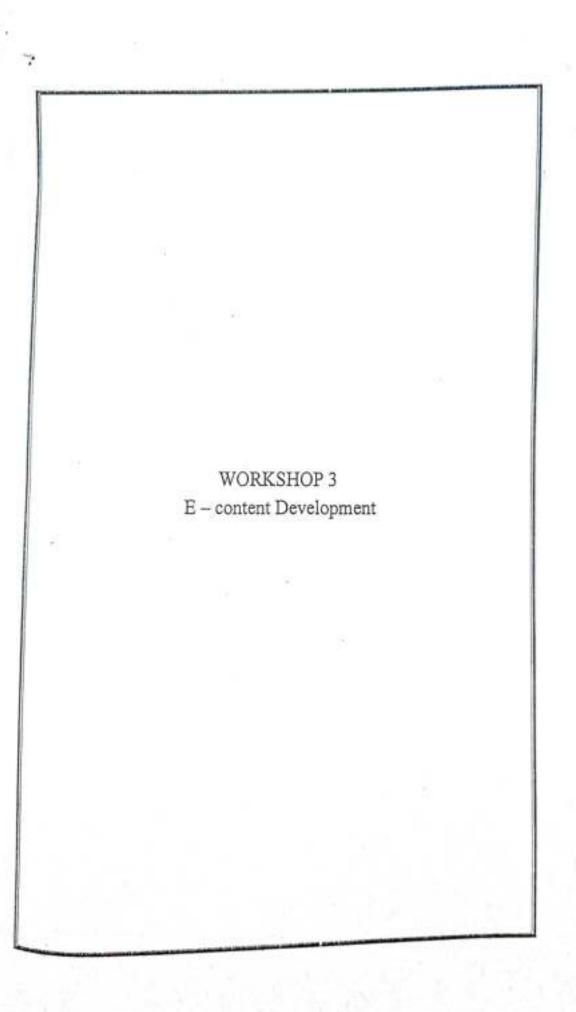
reate a semester



- Enter a semester name like '2019-2020
- Choose start date and end date
- Tick on days of teaching
- Press SAVE AND CREATE YOUR FIRST SUBJECT

dd a subject





E - content Development

ELECTRONIC CONTENT (E-CONTENT)

Wide varieties of digital materials which are of educational significance are available online. Some of the quality materials which are available free of cost or with minimum restrictions can be used, re-used and modified by teachers and students for their teaching and learning. As textbooks are too expansive, the students are switching from textbooks to digital course materials. These materials provide both teachers and students a greater interactivity and social collaboration. One of the materials which can be designed and developed used, re-used and distributed is e-content.

E-content is becoming popular because of it's flexibility of time, place and pace of learning. E-content includes all kinds of content created and delivered through various electronic media. E-content is available in many subjects and almost all levels of education. It can be used by wide variety learners with diverse needs, different backgrounds, and previous experience and skill levels. It can be shared and transmitted easily and promptly among unlimited number of users around the world. Teachers, students and others get benefited by the use of well designed and developed e-content. It is advantageous to the educational organizations to make their program accessible to their teachers and students on campus, home and other community learning or resource centers. It has a significant implications for open and distance learning institutions.

Electronic content (e-content) which is also known as digital content refers to the content or information delivered over network based electronic devices or that is made available using computer network such as internet. According to Oxford dictionary 'e-content is the digital text and images designed to display on web pages'. According to Saxena Anurag(2011) 'E-content is basically a package that satisfies the conditions like minimization of distance, cost effectiveness, user friendliness and adaptability to local conditions'.

Well developed e-content can be delivered many times to different learners. Individual course components i.e. units, lessons and media elements such as graphics and animations can be re-used in different contexts.

Preparation of an e - content using ispring solutions

ispring suite enable us to create perfect e - learning materials from powerpoint slides. It can be used to create e - content materials in Shockwave flash (SWF) formats.

Create a powerpoint presentation including animations, videos etc. Convert this PowerPoint slides into professional training courses with tests, video narrations, screencasts, interactive elements, and much more using isping suite. 2. Open the iSPRING SUITE 8 tab.

- 2. Open the iSPRING SUITE 8 tab.
- 3. Insert Audio for each slide

Import audio or record a voice over right in iSpring Suite, then synchronize it with slides and even animations. The built-in microphone setup wizard will help to select and adjust the best recording device type.



Make use of these tabs to record Audio or Video. Using Manage Narration button, we can manage the duration and quality of recording.

4. Publish the content to create SWF files



Using Publish button, we can export the ppt into SWF flash file or HTML file.

Click Publish button.



Select WEB button to create HTML5 or Flash file

- ☐ Select the necessary requirements such as Title, saving folder
- ☐ It can be converted into mp4 video using the Video link button
- Click on Publish to create Flash file.